Page 1 of 4 WI-XML

Audi A8

## **Current Flow Diagram**

No. 133 / 1

Edition 08.2007

# Lane change assist from September 2007

#### Notes:

For information concerning

- Position of relays and fuses
- Multi-pin connections
- Control units and relays
- Earth connections
- → List of Fitting Locations!

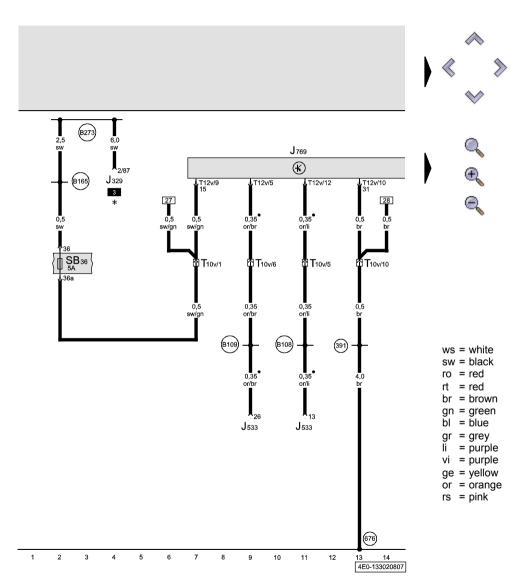
For information concerning

- ♦ Fault Finding Programs
- → guided fault finding

# Audi A8

### Current Flow Diagram

# No. 133 / 2



#### Lane change assist control unit, fuses

J329 - Terminal 15 voltage supply relay

J533 - Data bus diagnostic interface 🔕

J769 - Lane change assist control unit

SB36 - Fuse 36 on fuse holder B

T10v - 10-pin connector, black, in luggage compartment

T12v - 12-pin connector, black, on lane change assist control unit

- Earth connection 26, in main wiring harness

<sup>-</sup> Earth point 2, on left in luggage compartment 🔕

B<sub>108</sub> - Connection 1 (CAN bus extended high) in main wiring

harness

B109 - Connection 1 (CAN bus extended low) in main wiring

harness

<sub>B165</sub> - Positive connection 2 (15), in interior wiring harness

B273 - Positive connection (15), in main wiring harness

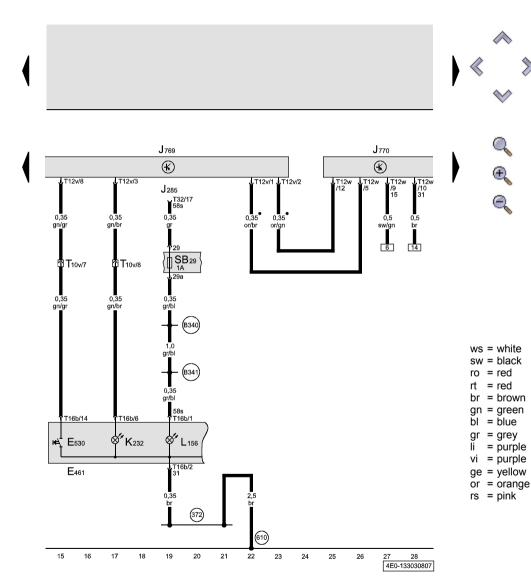
CAN bus (data wire)

- Relay and fuse carrie behind left dash panel

# Audi A8

## **Current Flow Diagram**

# No. 133/3



Lane change assist control unit, lane change assist control unit 2, button for lane change assist, lane change assist warning lamp

E461 - Operating unit in front of centre console

E530 - Button for lane change assist

J285 - Control unit in dash panel insert 🔕

J769 - Lane change assist control unit

J770 - Lane change assist control unit 2

K232 - Lane change assist warning lamp

L156 - Switch illumination bulb

SB29 - Fuse 29 on fuse holder B 💩

T10v - 10-pin connector, black, in luggage compartment

T12v - 12-pin connector, black, on lane change assist control unit

T12w - 12-pin connector, black, on lane change assist control unit

2

T16b - 16-pin connector, black, on operating unit in front of centre

console

T32 - 32-pin connector, blue, on dash panel insert

- Earth connection 7, in main wiring harness

610 - Earth point (audio), under centre console, front

B340 - Connection 1 (58s), in main wiring harness

B341 - Connection 2 (58s), in main wiring harness

CAN bus (data wire)

# Audi A8

## **Current Flow Diagram**

No. 133 / 4





Lane change assist control unit 2, lane change assist warning lamp in driver side exterior mirror, lane change assist warning lamp in front passenger side exterior mirror

- Lane change assist control unit 2 J770

K233 - Lane change assist warning lamp in driver side exterior mirror

K234 - Lane change assist warning lamp in front passenger side exterior mirror

T2ax - 2 pin connector, lane change assist in exterior mirror

- 4-pin connector, black, in driver door

- 4-pin connector, black, in front passenger door T4ax

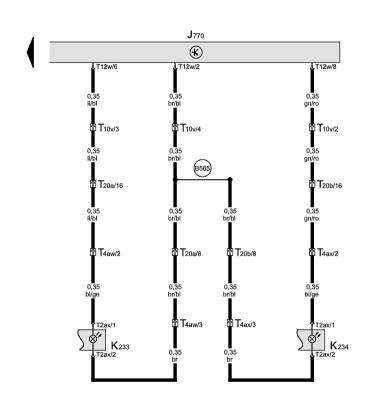
- 10-pin connector, black, in luggage compartment

T12w - 12-pin connector, black, on lane change assist control unit

T20a - 20-pin connector, black, left A-pillar

20-pin connector, black, right A-pillar T20b

- Connection 32 in main wiring harness B565



sw = black ro = red= red br = brown gn = green = blue = grey = purple = purple

ws = white

ge = yellow or = orange

rs = pink

42

4E0-133040807